NTERCON FURNITURE FOR LIFE

WRENCH

ALLEN KEY M4

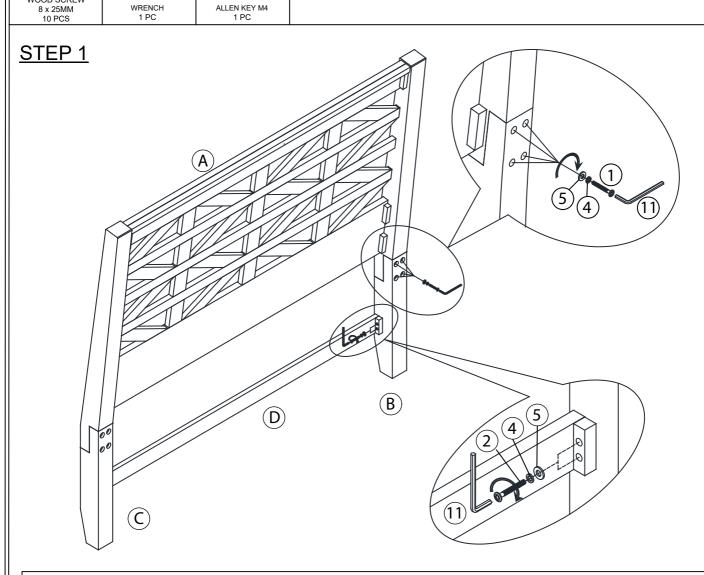
ASSEMBLY INSTRUCTION

DESCRIPTION: QUEEN PANEL BED ITEM NO: PN-BR-3535Q-WVO-HB

> PN-BR-3535Q-WVO-FB PN-BR-3550QK-WVO-RS

Thank you'for purchasing this quality product. Be sure to check all packing material carefully for small parts which may have come loose inside the carton during shipment. Identify and count all parts and compare with the parts list below. Please keep all hardware out of reach of small children

Please keep all flatdware out of feach of small children.							
HEADBOARD 1 PC	KD LEG- LEFT	C KD LEG LEG- RIGHT 1 PC	D SUPPORT RAIL 1 PC	FOOTBOARD 1 PC	SIDE RAIL 2 PCS	G SLAT 5 PCS	CENTER LEG 5 PCS
1	2	3	4	5 FLAT WASHER	6	7	8
BOLT 1/4" x 57MM 8 PCS	BOLT 1/4" x 38MM 4 PCS	BOLT 5/16" x 90MM 8 PCS	SPRING WASHER 1/4" 12 PCS	1/4" x 18mm 12 PCS	CURVED WASHER 8 PCS	SPRING WASHER 5/16" 8 PCS	HEX NUT 5/16" 8 PCS
9 wood screw	10	11					



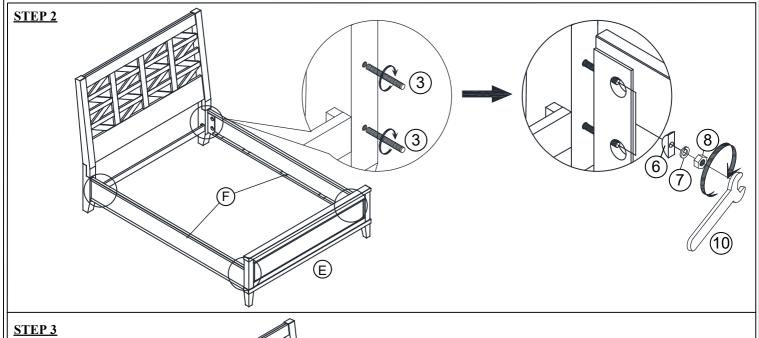
ASSEMBLY TIPS:

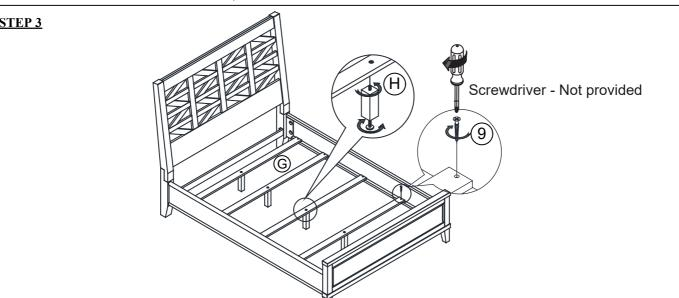
- 1.Remove hardware from box and sort by size.
- 2.Please check to see that all hardware and parts are present prior start of assembly.
- 3.Please follow attached instructions in the same sequence as numbered to assure fast and easy assembly.

⚠ WARNING!

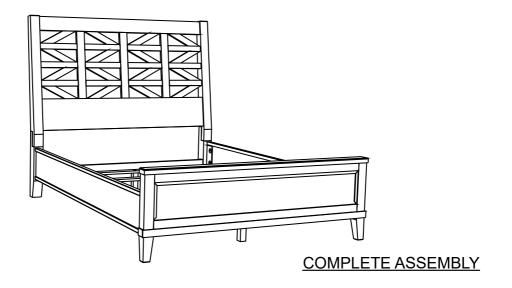
- 1.Don't attempt to repair or modify parts that are broken or defective. Please contact the store immediately.
- 2. This product is for home use only and not intended for commercial establishments.

PAGE 1 OF 2 MADE IN VIETNAM





STEP 4



ASSEMBLY TIPS:

- 1.Remove hardware from box and sort by size.
- 2. Please check to see that all hardware and parts are present prior start of assembly.
- 3. Please follow attached instructions in the same sequence as numbered to assure fast and easy assembly.

⚠ WARNING!

- 1.Don't attempt to repair or modify parts that are broken or defective. Please contact the store immediately.
- 2. This product is for home use only and not intended for commercial establishments.

PAGE 2 OF 2 MADE IN VIETNAM