

DESCRIPTION: SAN MATEO BUNK BED SERIES

Replacement Parts

Replacement parts, including additional guardrails, may be obtained from any of our (Westwood Design) dealers.

Size of Mattress (for UPPER Bunk, Twin)

This bed is designed to use a twin mattress <u>37.5</u>" to <u>38.5</u>" wide x <u>74</u>" to <u>75</u>" long with the total thickness not exceeding 8" for upper bunk. Do not use mattress without the proper slat system and proper attachments described in the instructions. NOTE: there must be at least 5 inches from the top surface of the mattress to top edge of guardrail.

Replacement Parts

Keep all instruction sheets for future reference to assemble bed for moving and/or different set up.

SAFETY WARNING!

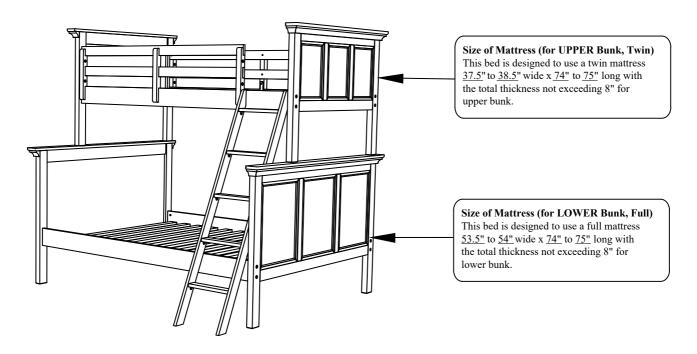
- 1. Follow the information on the warnings appearing on the upper bunk end structure and on the carton. Do not remove warning label from bed.
- 2. Always use the recommended size mattresses or mattress supports, or both, to help prevent the likelihood of entrapment or falls.
- 3. Surface of mattress must be at least 5 in. (127 mm) below the upper edge of guardrails.
- 4. Do not allow children under 6 years of age to use the upper bunk.
- 5. Prohibit more than one person on the upper bunk.
- 6. Periodically check and ensure that the guardrail, ladder, and other components are in their proper position, free from damage, and that all connectors are tight.
- 7. Do not allow horseplay on or under the bed and prohibit jumping on the bed.
- 8. Always use the ladder for entering and leaving the upper bunk.
- 9. Do not use substitute parts. Contact the manufacturer or dealer for replacement parts.
- 10. Use of a night light may provide added safety precaution for a child using the upper bunk.
- 11. Always use guardrails on both long sides of the upper bunk. If the bunk bed will be placed next to the wall, the guardrail that runs the full length of the bed should be placed against the wall to prevent entrapment between the bed and wall.
- 12. The use of water or sleep flotation mattresses is prohibited.
- 13. **STRANGULATION HAZARD** Never attach or hang items to any part of the bunk bed that are not designed for use with the bed; for example, but not limited to, hooks, belts and jump ropes.
- 14. Keep these instructions for future reference.

Page 1 of 7 MADE IN MALAYSIA



SAN MATEO BUNK BED SERIES

Thank you for purchasing this quality product. Be sure to check all packing material carefully for small Hardware which may have come loose inside the carton during shipment. Identify and count all Hardware and compare with the Hardware List Below.



SAN MATEO TWIN OVER FULL BUNK BED

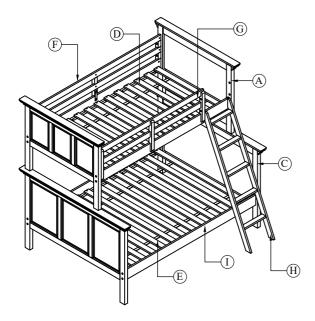


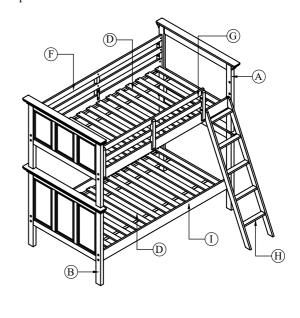
Page 2 of 7 MADE IN MALAYSIA



DESCRIPTION: SAN MATEO BUNK BED SERIES

Thank you for purchasing this quality product. Be sure to check all packing material carefully for small Hardware which may have come loose inside the carton during shipment. Identify and count all Hardware and compare with the Hardware List Below.





HARDWARE LIST (FOR TWIN AND FULL LOWER BUNK USE)				
No.	Drawing	Description	Size	Qty.
1		Metal Dowel	M10 x 100mm	4 PCS
2	Same of the same o	Wood Screw	M4 x 32 mm	26 PCS

HARDWARE LIST (TWIN UPPER BUNK USE)				
No.	Drawing	Description	Size	Qty.
3	(games)	Wood Screw	M4 x 32 mm	26 PCS

HARDWARE LIST (FOR GUARDRAIL AND LADDER USE)				
No.	Drawing	Description	Size	Qty.
4	9.	Bolt	M8 x 60 mm	6 PCS
5	S	JCN Nut	M8 x 20 mm	2 PCS
6		Allen Key	M5	1 PC
7	0	Bolt	M8 x 25 mm	4 PCS
8	• •	Metal Plate	120 x 25 x 3.5mm	1 PC
9	Statute	Screw	M4 x 16 mm	8 PCS
10	Annua	Screw	M4 x 20 mm	2 PCS

HARDWARE LIST (FOR BED RAIL USE)					
No.	Drawing	Description	Size	Qty.	
11	9	Bolt	M8 x 100 mm	16 PCS	
12	6	Barrel Nut	M8 x 16 mm	16 PCS	
13		Allen Key	M5	1 PC	

TOOLS REQUIRED (NOT PROVIDED)	
PHILLIPS SCREWDRIVER	

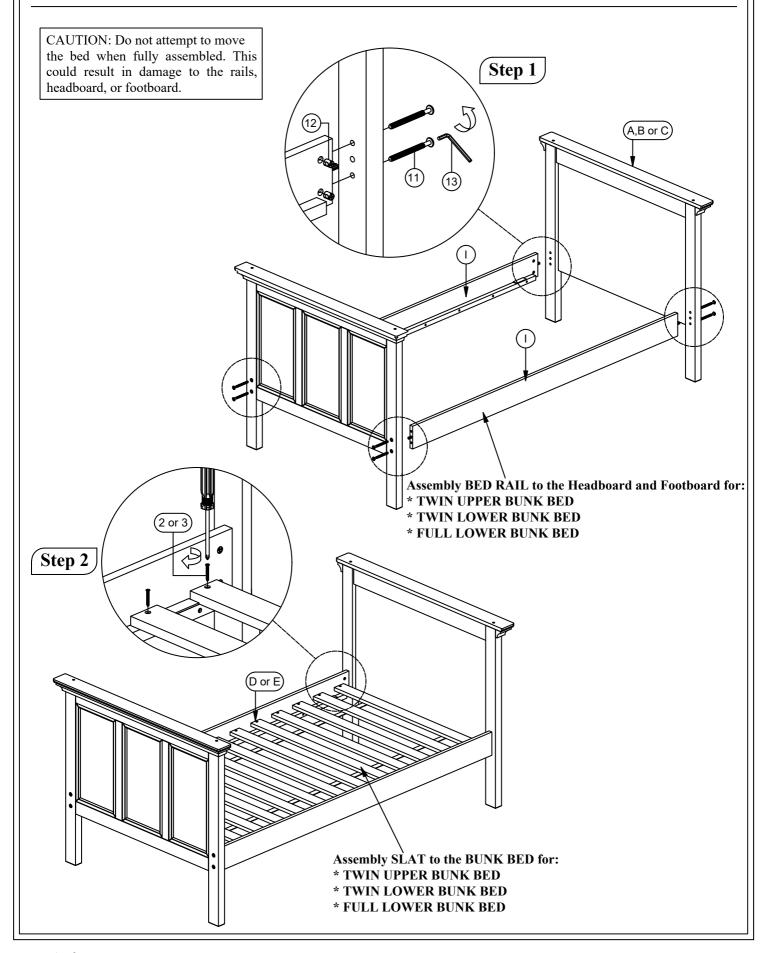
PART LIST					
No.	Drawing	Description	Qty.		
A		Twin Bunk Top	2 PCS		
В		Twin Bunk Bottom	2 PCS		
С		Full Bunk Bottom	2 PCS		
D		Twin Bed Slat	1 SET		
Е		Full Bed Slat	1 SET		
F		Long Guard Rail	1 PC		
G		Short Guard Rail	1 PC		
Н		Ladder	1 PC		
Ι		Bed Side Rails	4 PCS		

Page 3 of 7 MADE IN MALAYSIA



FOR TWIN AND FULL LOWER BUNK ASSEMBLY

DESCRIPTION: SAN MATEO BUNK BED SERIES



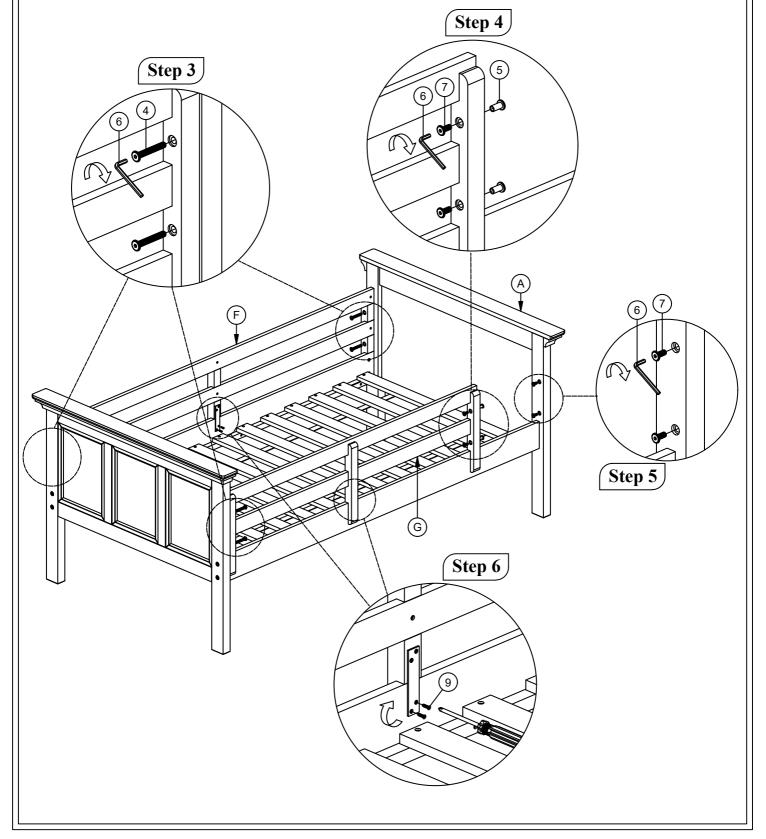
Page 4 of 7 MADE IN MALAYSIA



FOR TWIN UPPER BUNK ASSEMBLY

DESCRIPTION: SAN MATEO BUNK BED SERIES

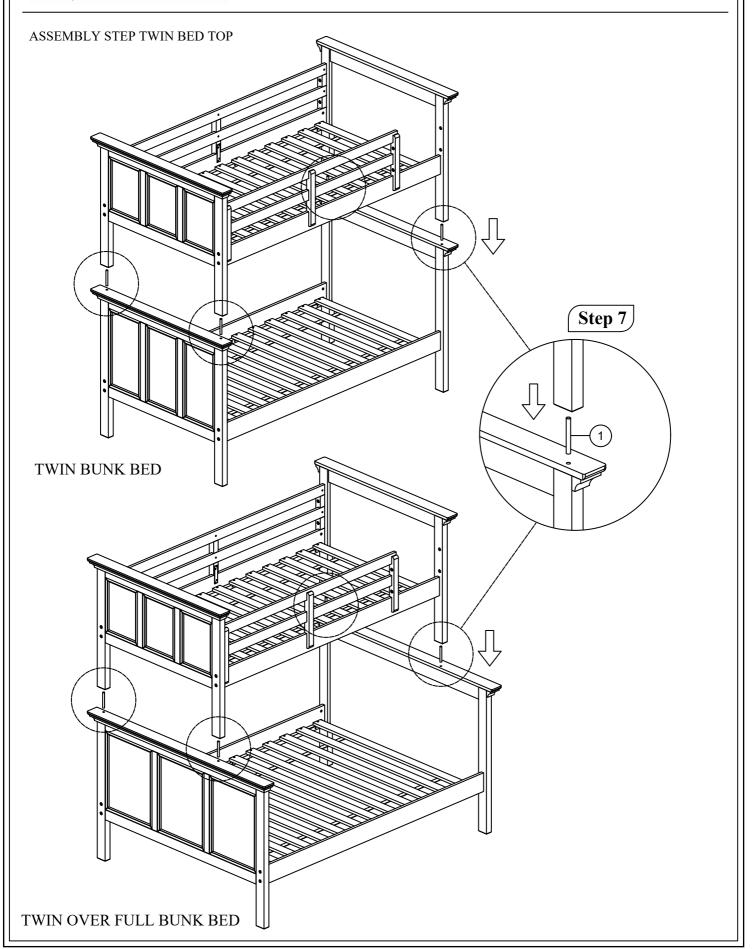
CAUTION: Do not attempt to move the bed when fully assembled. This could result in damage to the rails, headboard, or footboard.



Page 5 of 7 MADE IN MALAYSIA



DESCRIPTION: SAN MATEO BUNK BED SERIES



Page 6 of 7 MADE IN MALAYSIA

CON

ASSEMBLY INSTRUCTIONS

DESCRIPTION: SAN MATEO BUNK BED SERIES

